# THE DIGITAL AGE IN THE U.S.

A nationally-representative study of Americans' views and behavior on relationships and cheating, including an oversample of Mormon Americans.

# RESEARCH COMMISSIONED BY

# METHODOLOGY

n = 1000 U.S. interviews via the YouGov nationally representative panel with a questionnaire designed by  $Y^2$ Analytics in consultation with the Deseret News.

An additional n = 250 interviews for Mormon respondents to allow for comparisons between Mormons and the rest of the US population.

Complete question wording and responses can be found in the topline report.

The general population margin of error is an estimated +- 3.1 percentage points, while the margin of error of the oversamples is +- 5.9 percentage points. Subgroup margins of error are larger.



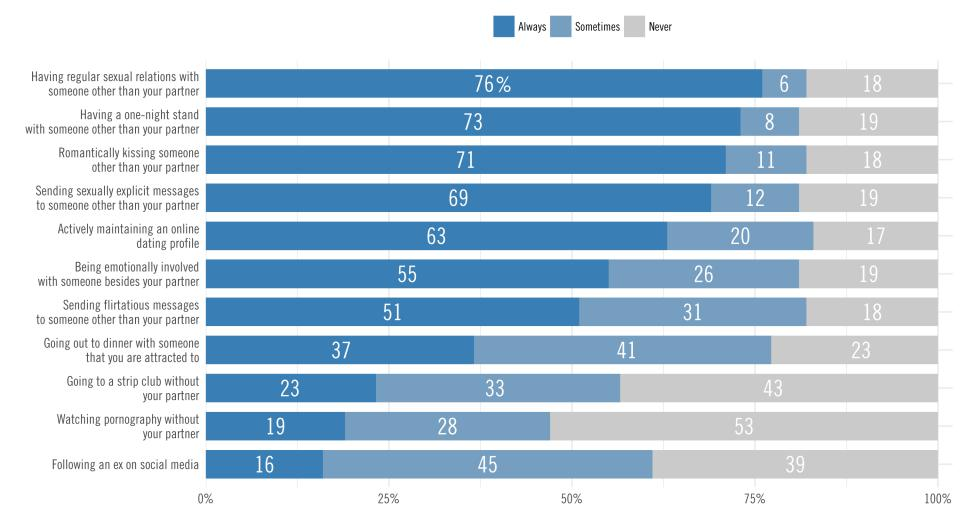
- Large majorities of Americans believe that behaviors involving physical sexual contact with someone else, such as one-night stands or romantic kissing, always count as cheating. However, there is more disagreement as to what is acceptable for many behaviors involving the internet, including following an ex on social media.
- 2 Religious Americans are more likely to consider actions such as going to a strip club or viewing pornography without your partner to be cheating.
- 3 Mormons consistently take a stricter view than any other religious group as to what constitutes cheating.
- 4 Over the past year, Republicans have become much more accepting of affairs among presidential candidates, and Democrats much less so. This is likely due to partisan associations with Republican President Donald Trump.
- 5 Younger couples are the most likely to have sex on a regular basis, but a majority of couples of all ages consistently do small acts of kindness for one another.

#### FINDINGS TO REMEMBER

# **DIGITAL CHEATING**

#### NATIONAL ATTITUDES ON ADULTERY

Three-quarters of Americans believe that having regular sexual relations with someone other than your partner is always cheating. Following an ex on social media is considered always cheating by only 16% of Americans.



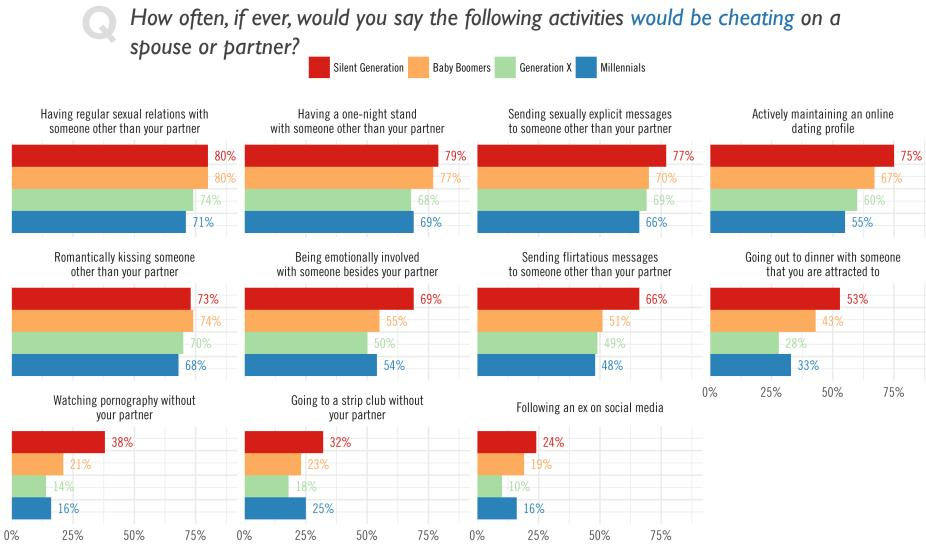
#### **ATTITUDES AMONG MORMONS**

For all of the behaviors asked about, Mormons are more likely to claim that they would be cheating. Their views differ the most from the overall population when it comes to visiting strip clubs and watching pornography.

			Always	Sometimes Ne	ver				
Having a one-night stand with someone other than your partner			87%				r L	2 11	-
Having regular sexual relations with someone other than your partner			84				4	11	
Romantically kissing someone other than your partner			80				6	13	
Sending sexually explicit messages to someone other than your partner			78				9	13	
Actively maintaining an online dating profile			78			5		17	
Sending flirtatious messages to someone other than your partner		67				18		15	
Being emotionally involved with someone besides your partner		64				24		12	
Going to a strip club without your partner		62			20			19	
Watching pornography without your partner		56			15		28		
Going out to dinner with someone that you are attracted to		50			33			17	
Following an ex on social media	24		48				27		
05	%	25%	50	)%		75%			100%

#### **ATTITUDES BY GENERATION**

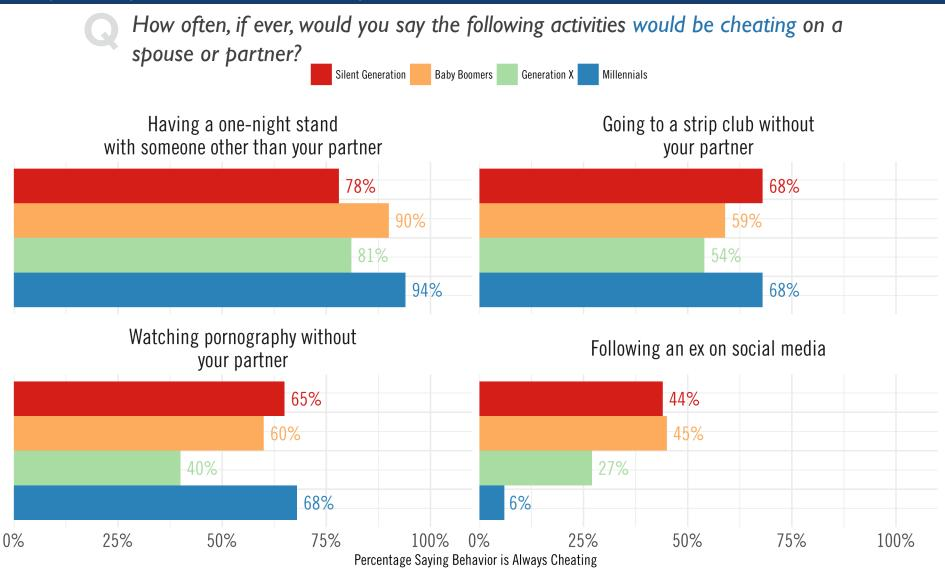
Contrary to popular belief, Millennials are not universally more permissive than prior generations. They are generally more accepting of maintaining online dating profiles, but they have stricter views than Generation X on going out to dinner with someone you are attracted to, going to strip clubs, and following exes on social media.



Percentage Saying Behavior is Always Cheating

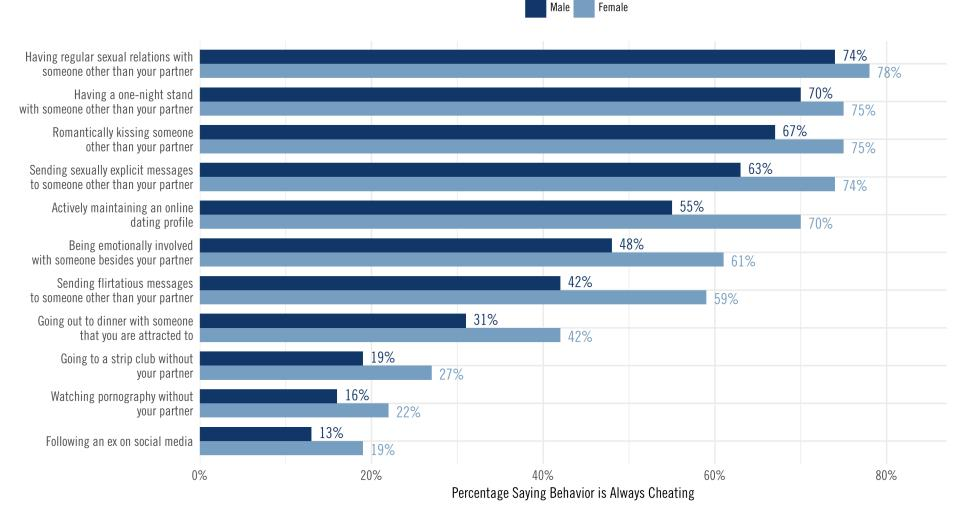
#### ATTITUDES BY GENERATION – MORMONS

Mormon Millennials differ significantly from older generations on certain issues. They are the most conservative generation when it comes to one-night stands, going to strip clubs, and watching pornography. However they are vastly less likely to take issue with following an ex on social media.



#### **ATTITUDES BY GENDER**

For all of the behaviors asked about, women were more likely than men to say that they always constitute cheating. The largest gap between the sexes exists for sending flirtatious texts, actively maintaining an online dating profile, and being emotionally involved with someone else.



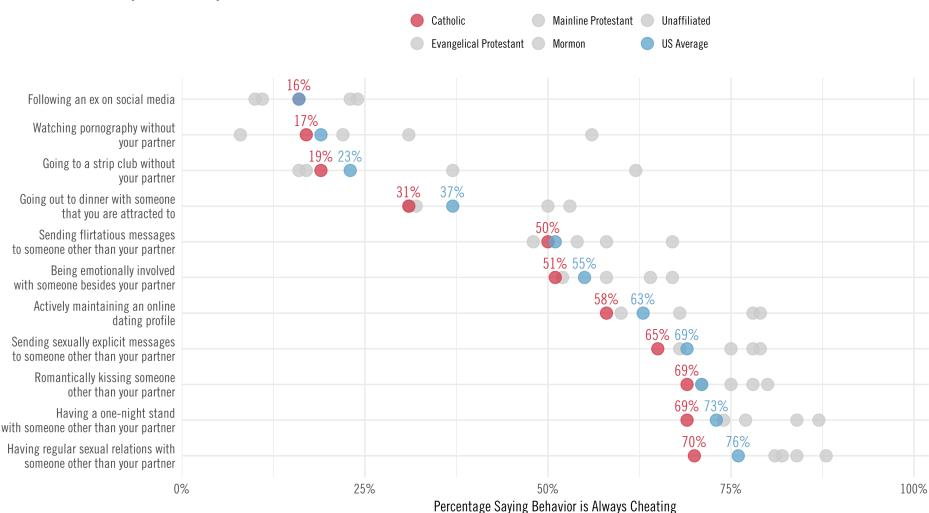
#### **ATTITUDES BY RELIGION**

Views on the acceptability of different behaviors vary significantly by religious tradition.



#### ATTITUDES BY RELIGION – CATHOLICS

Catholics are slightly more permissive than the national average on most issues, especially in regards to regular sexual relations outside of marriage and going out to dinner with someone you are attracted to.



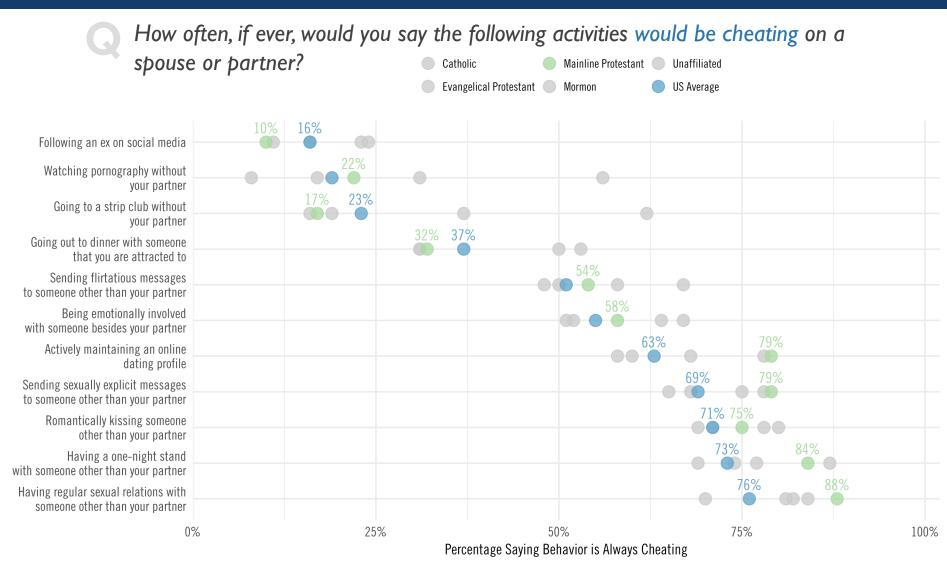
#### **ATTITUDES BY RELIGION – EVANGELICALS**

Evangelicals are more conservative than the national average on all of the behaviors asked about. They are the group most likely to consider going out to dinner with someone that you are attracted to as cheating.



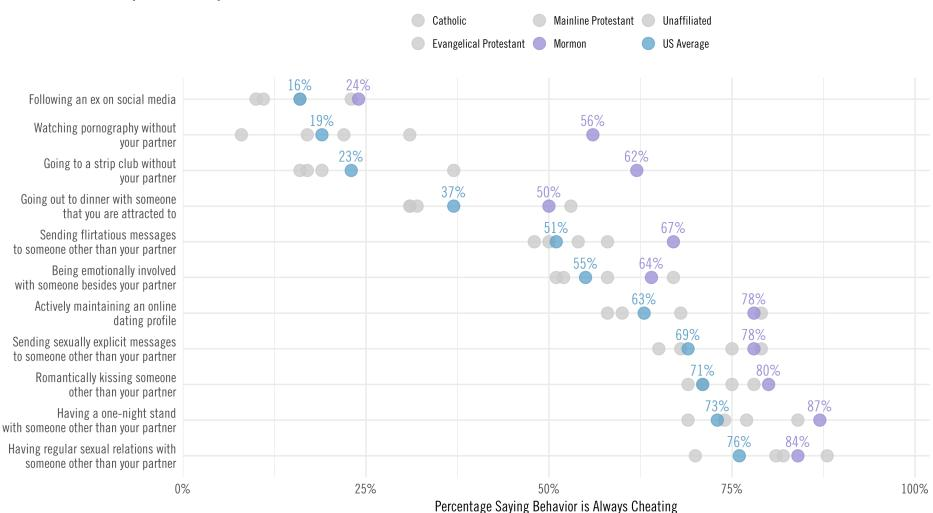
#### ATTITUDES BY RELIGION – MAINLINE PROTESTANTS

Mainline Protestants are unique in that they are fairly permissive towards certain behaviors, but quite conservative on others. They are generally opposed to sexual relations outside of a relationship and maintaining online dating profiles. But they are more accepting than average of going to strip clubs and following exes on social media.



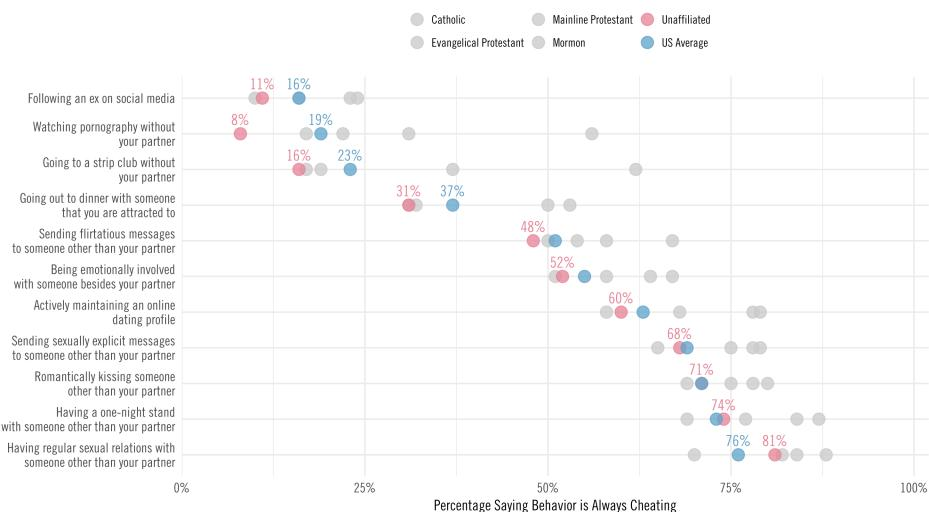
#### ATTITUDES BY RELIGION – MORMONS

Mormons are the most conservative religion on a majority of behaviors, including following an ex on social media, watching pornography, going to a strip club, sending flirtatious messages, romantic kissing, and one-night stands.



#### ATTITUDES BY RELIGION – UNAFFILIATED

Unaffiliated Americans are the most permissive group for many behaviors. However, they are more conservative than average when it comes to regular sexual relations outside of marriage.



#### **ATTITUDES BY RELIGIOSITY**

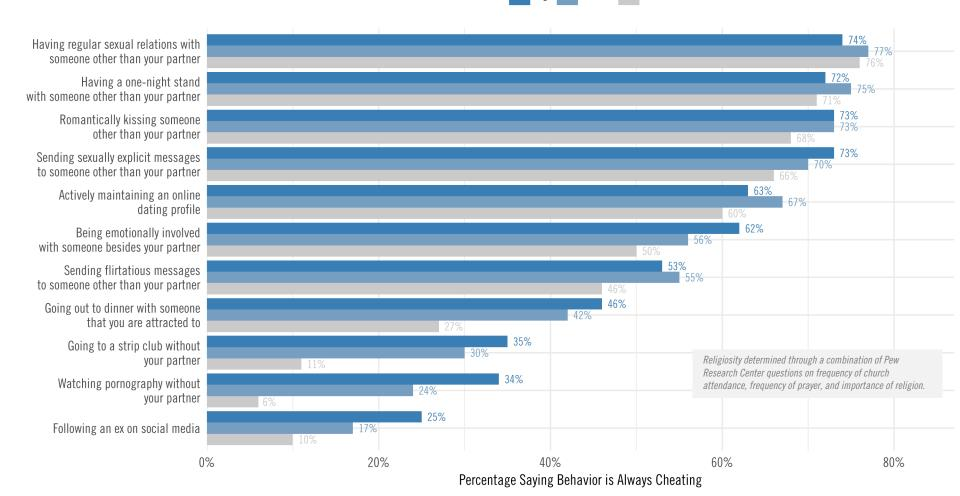
For many of the acts most commonly considered cheating, such as regular sexual relations outside of marriage and one-night stands, there is no meaningful difference due to religiosity. But highly religious individuals are more conservative on issues like viewing pornography, going to strip clubs, and following exes on social media.

How often, if ever, would you say the following activities would be cheating on a spouse or partner?

High

Medium

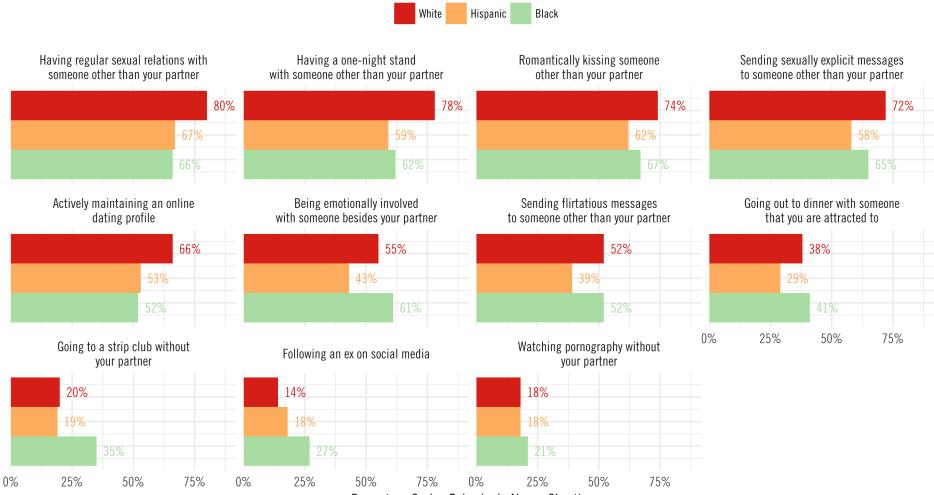
Low



#### **ATTITUDES BY RACE**

White respondents take the most conservative view towards most sexual acts and maintaining an online dating profile while in a relationship. Black respondents generally indicate a stricter view of going to strip clubs and following exes on social media. Hispanics tend to take a more permissive view of all of these behaviors overall.

How often, if ever, would you say the following activities would be cheating on a spouse or partner?

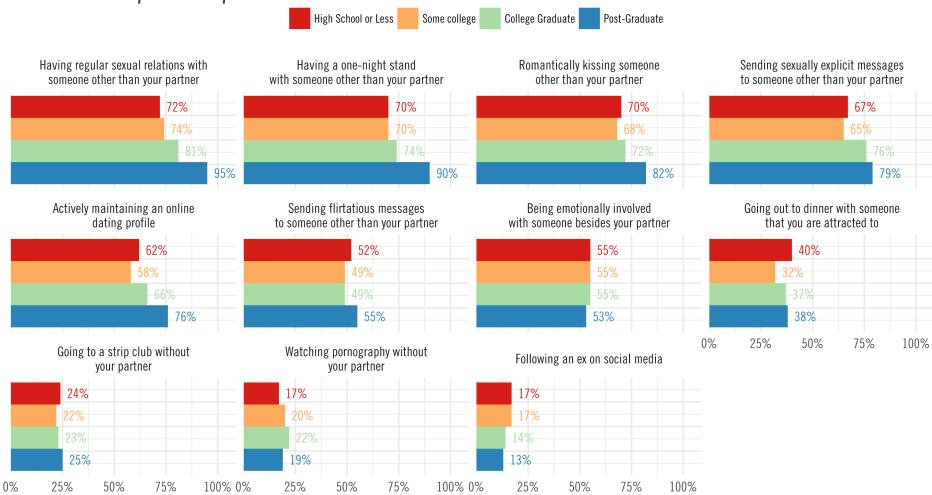


Percentage Saying Behavior is Always Cheating

#### **ATTITUDES BY EDUCATION**

Highly educated respondents are the most likely to be consistently critical of behaviors like sustained sexual affairs outside of marriage, one-night stands, and romantically kissing someone other than your partner.

How often, if ever, would you say the following activities would be cheating on a spouse or partner?

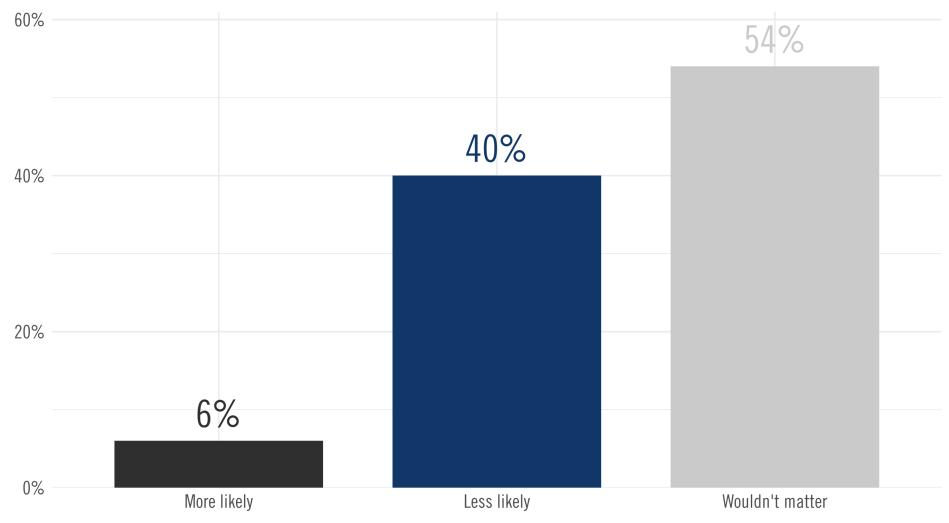


Percentage Saying Behavior is Always Cheating

# **PUBLIC FIGURES**

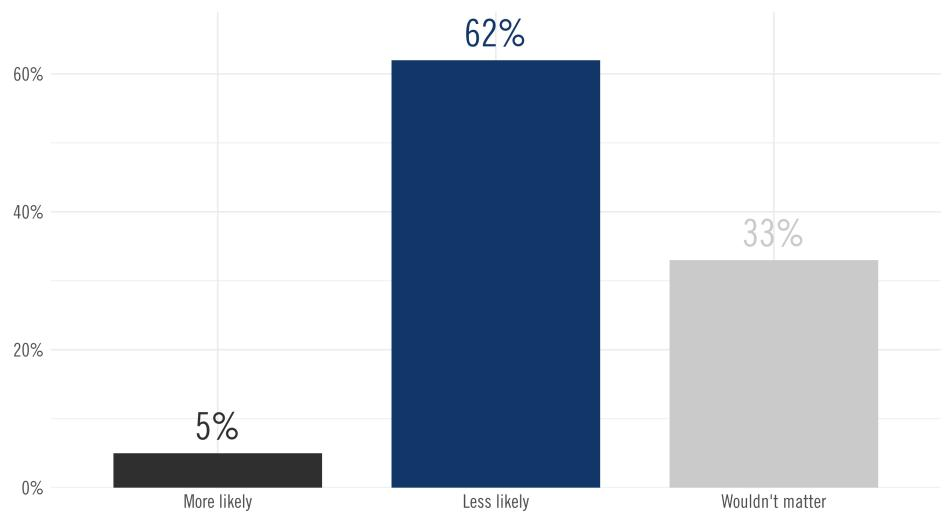
#### NATIONAL ATTITUDES

A majority of respondents nationwide say that finding out a presidential candidate had an extramarital affair would not change their likelihood of voting for them.



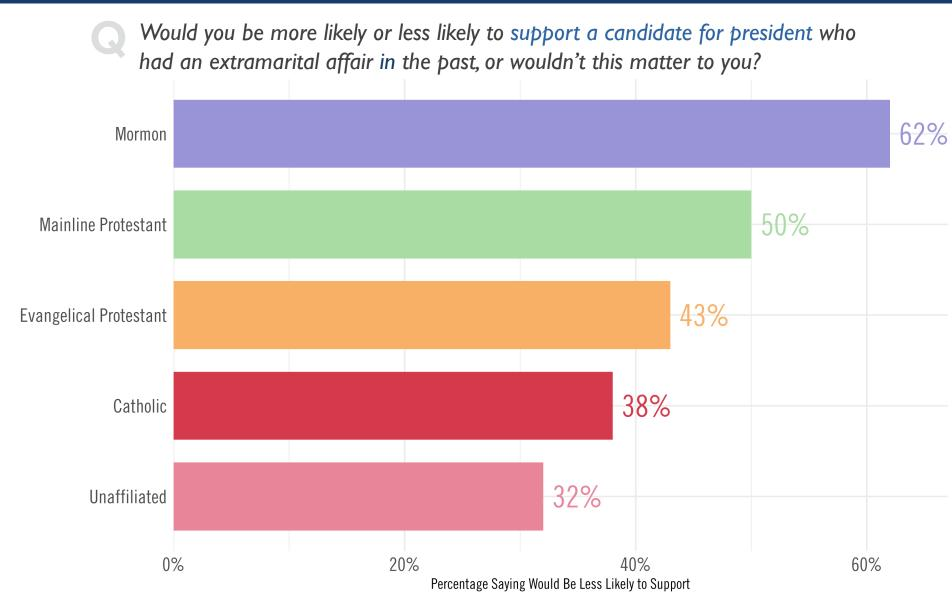
#### **ATTITUDES AMONG MORMONS**

However among Mormons, over 60% said knowledge of an affair would make them less supportive of a candidate.



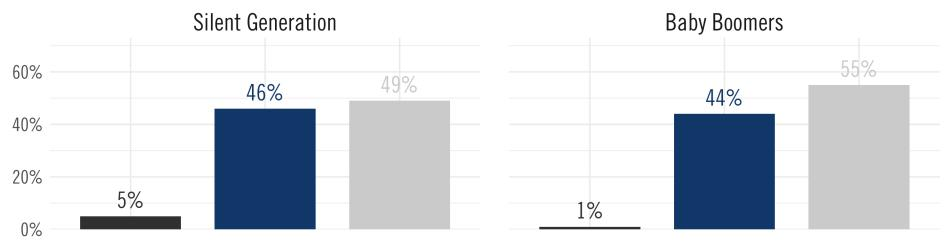
#### **ATTITUDES BY RELIGION**

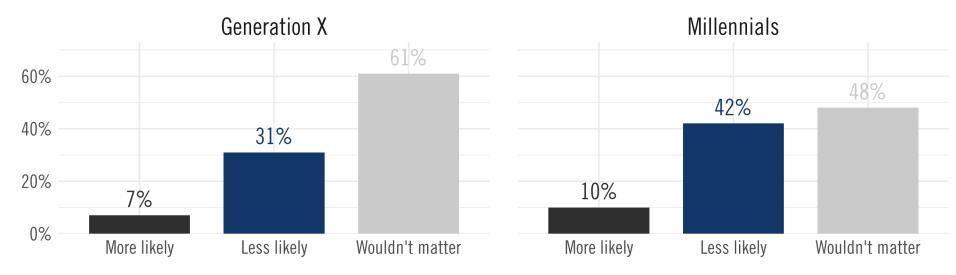
Compared to all other religious groups, Mormons view affairs among public figures most negatively. Unaffiliated Americans are the least likely to say that an affair would negatively impact their vote.



#### **ATTITUDES BY GENERATION**

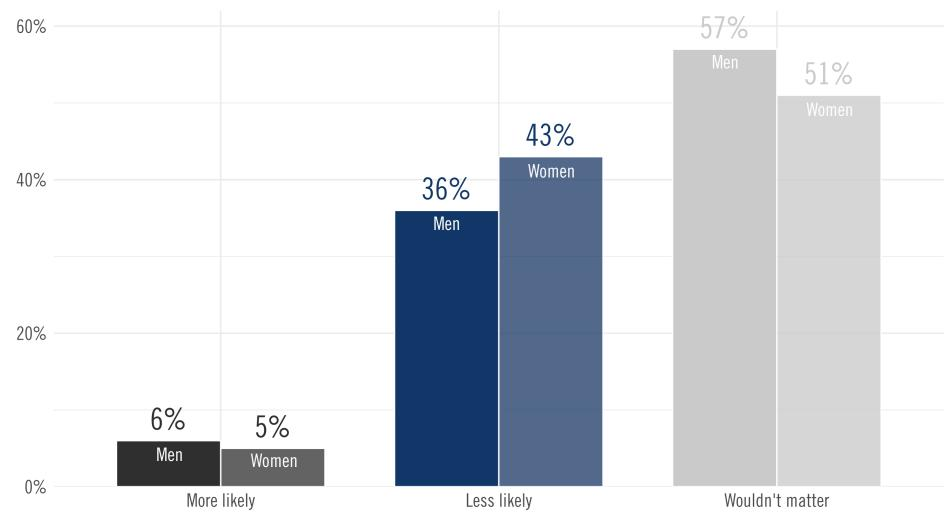
Extramarital affairs among politicians matter the least to members of Generation X.





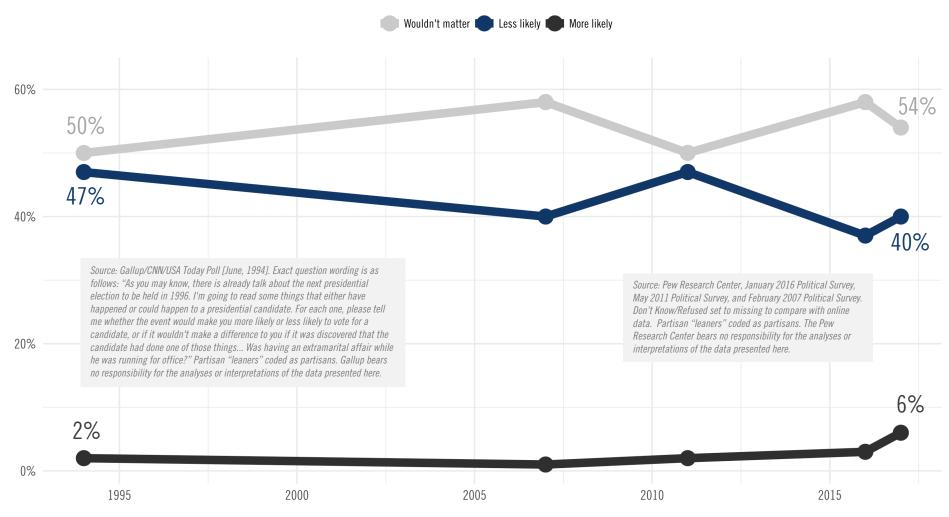
#### **ATTITUDES BY GENDER**

Women are more likely than men to say that an extramarital affair would negatively impact their vote.



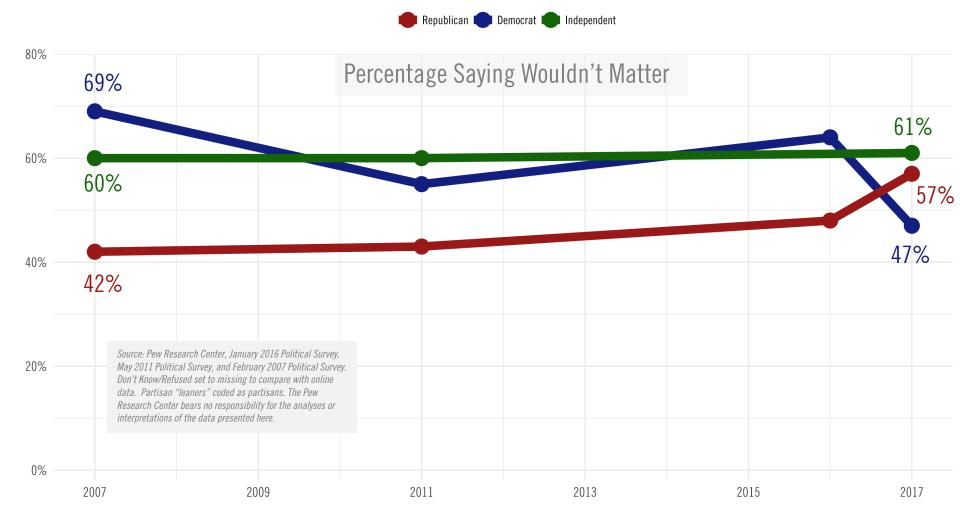
#### **ATTITUDES OVER TIME**

Over the past 20 years, there has been a slight decrease in the percentage of Americans who indicate that an extramarital affair by a presidential candidate would negatively impact their support.



#### **ATTITUDES OVER TIME – PARTY**

However, Republicans and Democrats have significantly altered their views on the acceptability of affairs since the 2016 Election. Republicans today are 15 points more likely to say an affair wouldn't matter as compared to 2007.

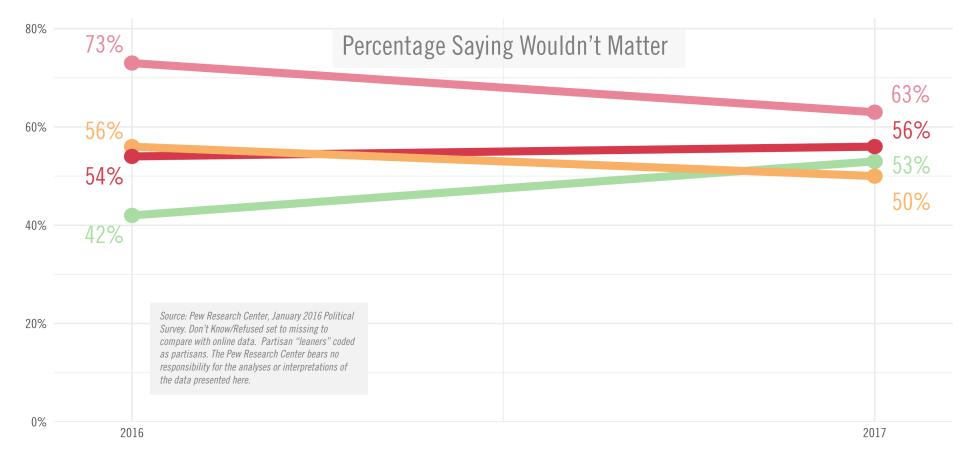


#### ATTITUDES OVER TIME – RELIGION

Over the past year, attitudes within religious groups on this question have shifted considerably. Compared to 2016, White Evangelicals today are 11 points more likely to say that an affair wouldn't matter to their decision to support a presidential candidate, and unaffiliated Americans are 10 points less likely to say that it wouldn't matter.

Would you be more likely or less likely to support a candidate for president who had an extramarital affair in the past, or wouldn't this matter to you?

Catholics 🛑 Unaffiliated 🛑 White Evangelicals 🛑 White Mainline Protestants

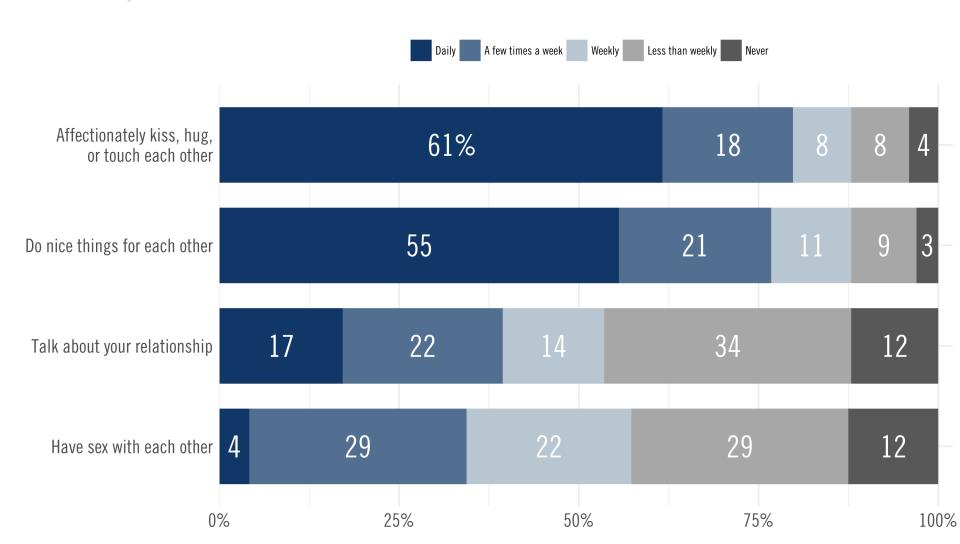


# **RELATIONSHIP BEHAVIORS**

#### **RELATIONSHIP BEHAVIORS**

A majority of respondents affectionately kiss, hug, or touch each other daily. A third of couples have sex at least a few times a week, with another 22% doing so about once a week.

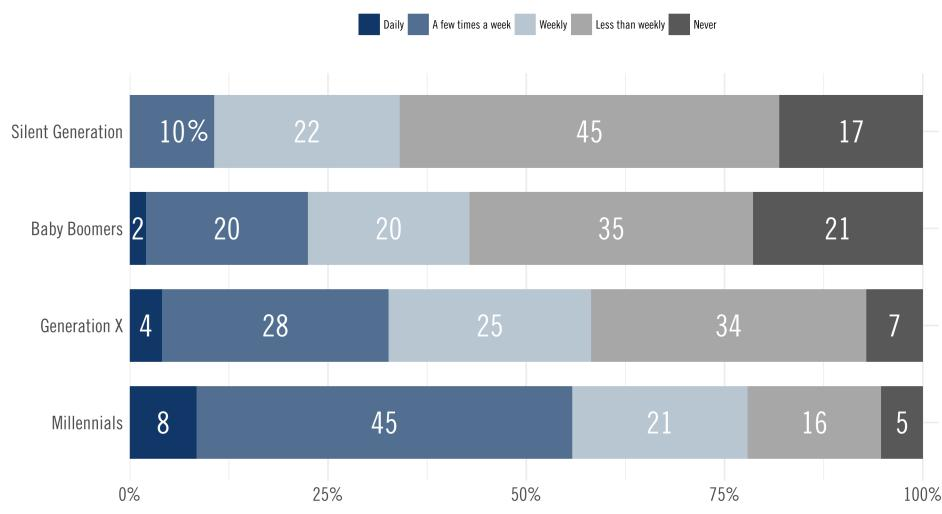
How often do you do each of the following with your spouse or partner?



#### **RELATIONSHIP BEHAVIORS – BY GENERATION**

Frequency of sex decreases steadily with age. Of all the generations, Millennials have the most sex by far, with over half doing so a few times a week or daily.

How often do you do each of the following with your spouse or partner? Have sex with each other.



#### **RELATIONSHIP BEHAVIORS – BY GENERATION**

However, couples of all generations still tend to do smaller nice things for each other on a regular basis. In fact, the oldest Americans are the most likely to make these kind gestures at least a few times a week.

How often do you do each of the following with your spouse or partner? Do nice things for each other, such as making coffee, putting gas in the car, etc. A few times a week Weekly Less than weekly Never Dailv 10 54% 32 Silent Generation 61 7 17 4 **Baby Boomers** 12 19 14 54 Generation X 12 10 49 24 4 Millennials

50%

75%

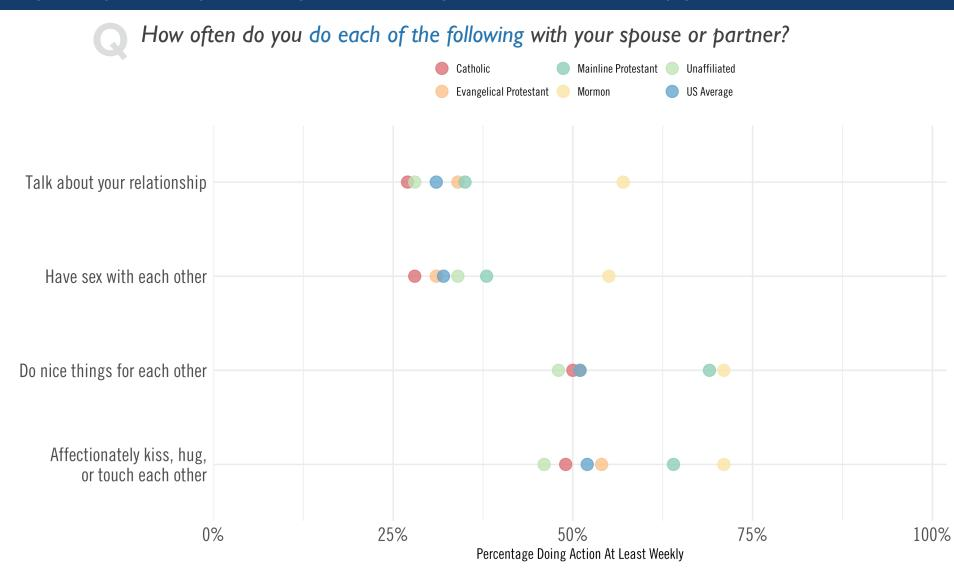
100%

25%

0%

#### **ATTITUDES BY RELIGION – MAINLINE PROTESTANTS**

Mormons are the most likely to engage in all of these actions at least weekly. They are the most different from the national average when it comes to talking about their relationship and having sex. Mainline Protestants are also significantly more likely than average to do nice things for each other and show physical affection.





Quin Monson Ph.D. & Scott Riding quin@y2analytics.com